

Department of Health Board of County Commissioners

COVID-19 UPDATE



ALINA M. ALONSO, M.D.

DIRECTOR

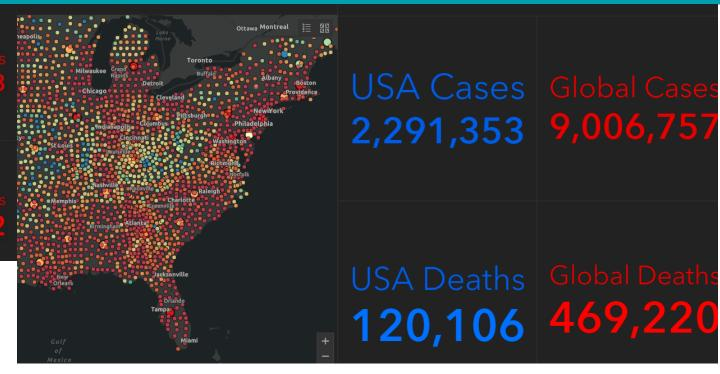
DOH-PALM BEACH

JUNE 23, 2020

Total COVID Cases - Global and U.S.



Since our last update on 6/16 we have an additional 117,981 cases and 3,971 deaths in our nation and over a million cases across the globe.

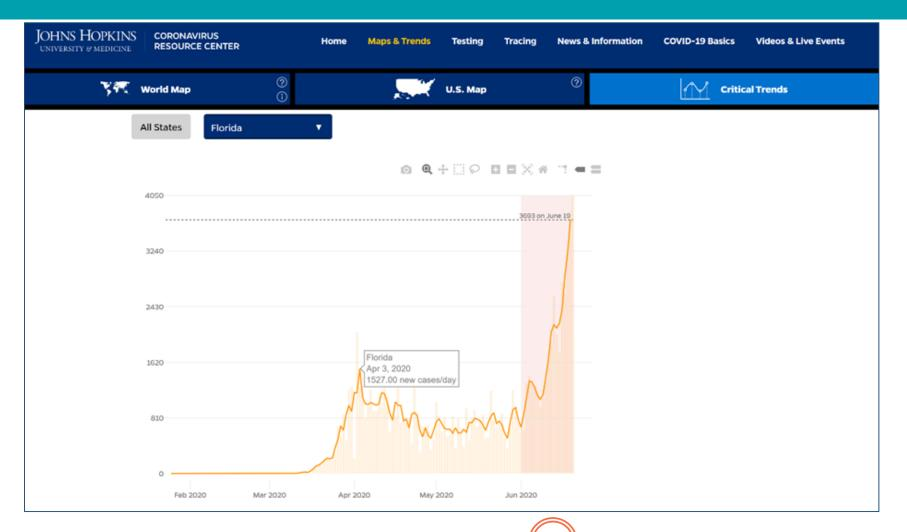


www.flhealth.gov

Click on COVID-19 Scroll to bottom and click on DASHBOARD



EPI COVID Trend in Florida

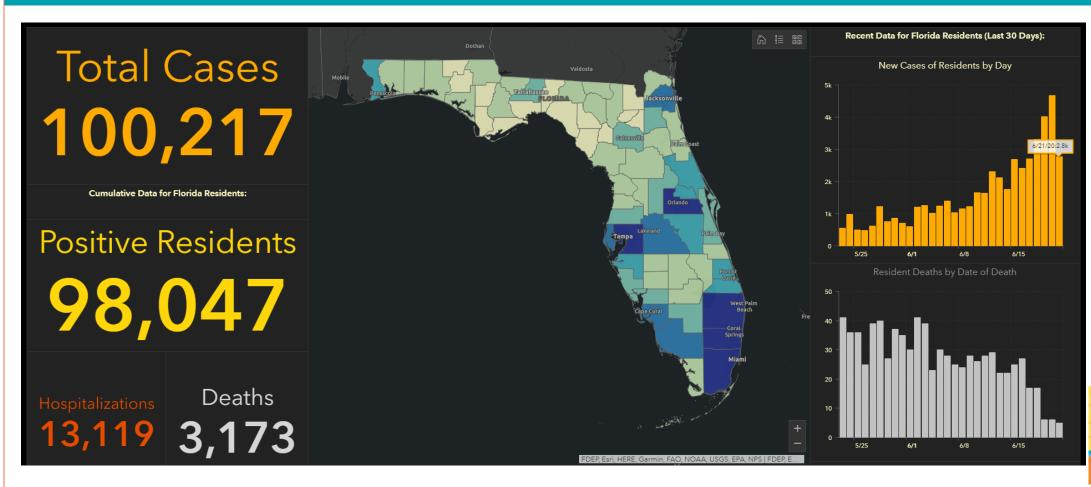


Data:

Coronavirus.JHU.
edu/data/newcases-50states/florida



Total COVID Cases Florida





Total COVID Cases for PB County

Total Cases: 10,943 Residents: 10.815

Residents Not in Florida: 2

Non-Residents: 126

Conditions and Care

Deaths: 468 Hospitalizations* Residents: 1,561 Non-Residents: 22

Demographics of Cases

Age:

Age Range: 0 to 104 Median Age: 44

Gender:

Male: 5,398 (50%) Female: 5,390 (50%)

Unknown/No data: 29 (<1%)

Race:

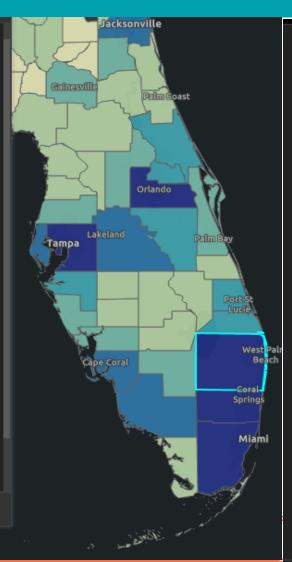
Black: 1,892 (17%) White: 4,509 (42%) Other: 1,775 (16%)

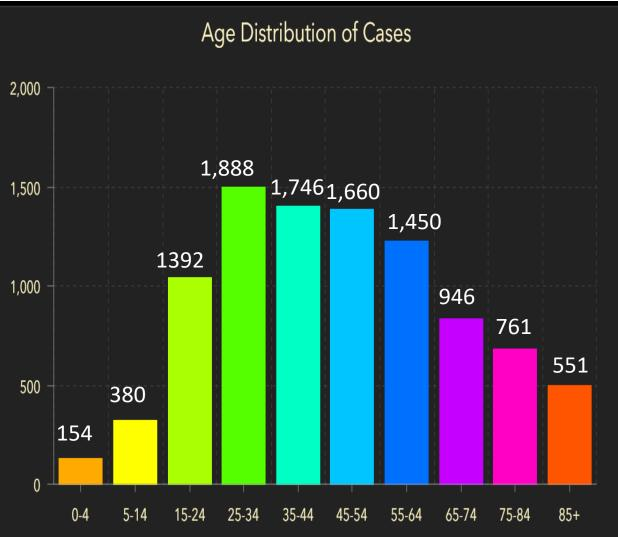
Unknown/No Data: 2,641 (24%)

Ethnicity:

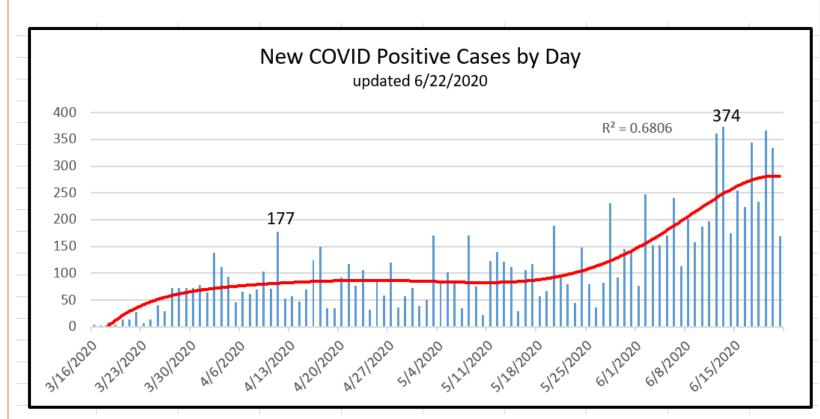
Hispanic: 3,721 (34%) Not-Hispanic: 4,348 (40%) Unknown/No Data: 2,748 (25%)

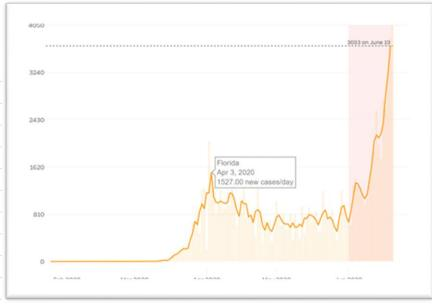






Total COVID Cases per Day for PB County



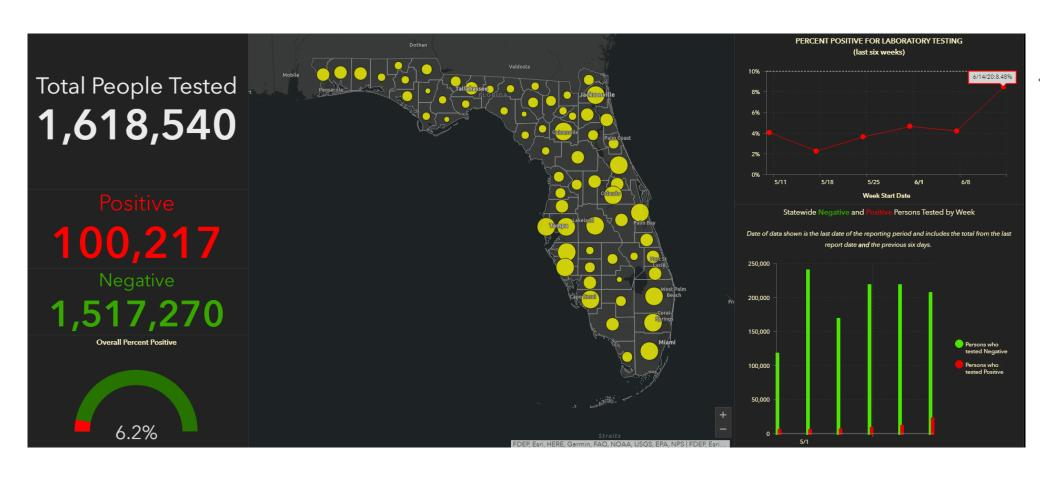


Florida COVID cases by Day



Updated on 6/22/20 pm

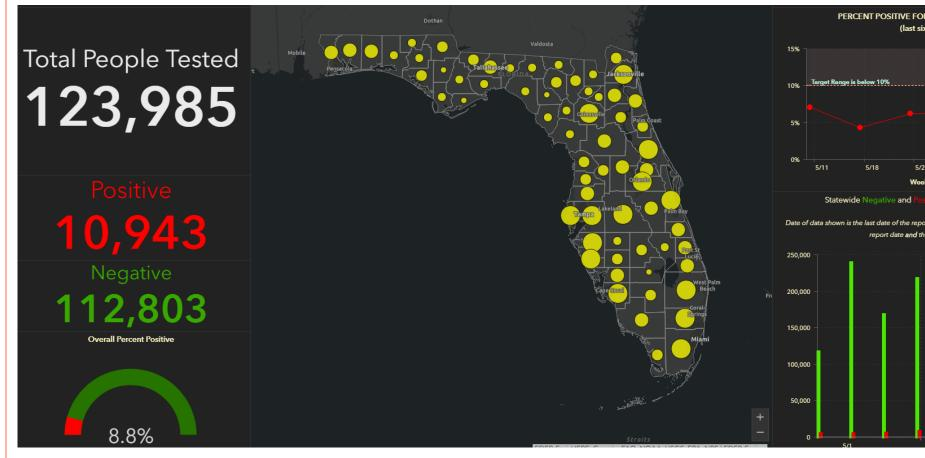
FL COVID Testing and Positivity

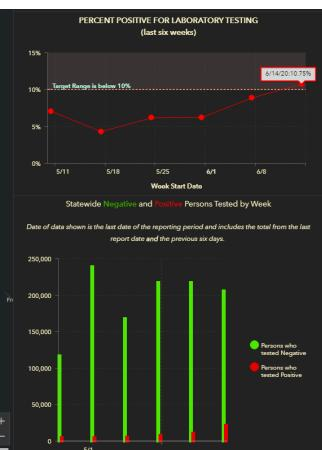


8.9%



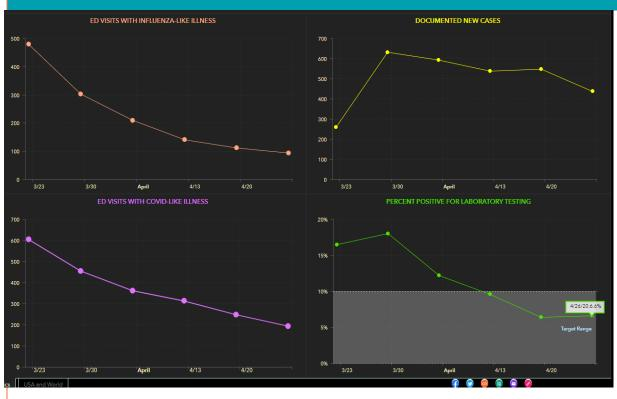
PBC COVID Testing and Positivity







Health Metrics for Palm Beach County





Before Opening

Now

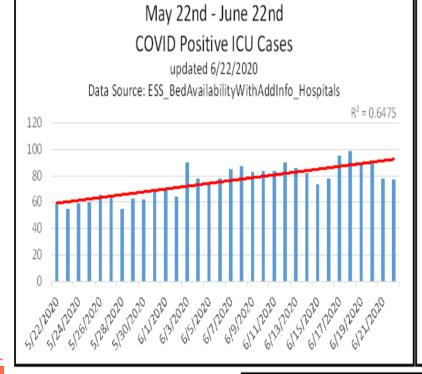


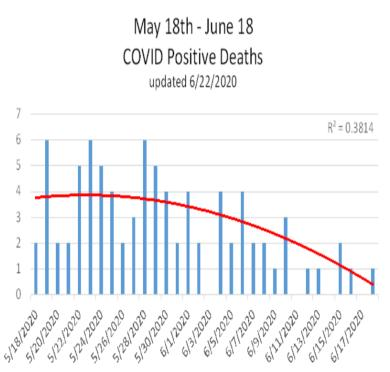
Hospital Surge Status

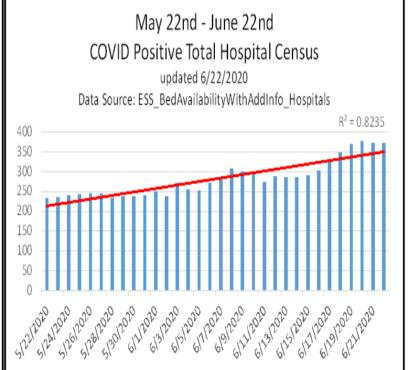
70.64%
Hospital Bed Utilization Rate

74.06%
ICU Bed Utilization Rate

37.39%
Ventilators Utilization Rate







Re-Opening Plan for Florida

Metric

 a. Downward trajectory of influenza-like illnesses (ILI)

AND

b. Downward trajectory of COVID-19-like illnesses (fever, cough, shortness of breath)

Data Source: Early Notification of Community-Based Epidemics (ESSENCE): Florida's syndromic surveillance system.

Metric

 a. Downward trajectory of documented COVID-19 cases

OR

of positive tests as a percent of total tests (flat or increasing volume of tests)

Data Source: Merlin, Florida's reportable disease data base.

Metric

 a. Capability to treat all patients without triggering surge capacity

AND

b. Robust testing
program in place
for at-risk
healthcare
workers, including
emerging antibody
testing

Data Source: Emergency Status System (ESS) for bed availability data. The Re-Open Florida Task Force Executive Committee Report was submitted to Governor DeSantis. Click here to view the <u>Safe</u>. Smart. Step-by-Step. Plan for Florida's Recovery Report.



What is next?

- Enforce a strong and steady social distancing strategy
- Continue testing, (both viral and antibody testing) to include asymptomatic and vulnerable populations along with education and contact tracing
- More public messaging and signage to remind everyone that the virus is not gone
- Officials will need to adjust public activities based on viral load in the community to avoid surges
- Begin preparing for November when flu season coincides
 With COVID-19



Questions?

Dr. Alina Alonso

Director

Department of Health-Palm Beach

Alina.Alonso@flhealth.gov

