Agenda Item #: 10:30 AM

#### PALM BEACH COUNTY BOARD OF COUNTY COMMISSIONERS

#### **WORKSHOP SUMMARY**

Meeting Date: Octo	======================================	=======================================
Department: Submitted By: Submitted For:	Department of Public Safety Department of Public Safety Division of Victim Services	
	I. EXECUTIVE BRIE	E
<b>Title:</b> Intimate Par Palm Beach County	tner Violence and Child Abuse Co	nsiderations During COVID-19 in
McKinlay requested of the COVID-19 parthe COVID-19 pandevastating event. community resource violence that did not where mistreatment Services gathered dabout the impact of the Since March 1, 2020	uly 14, 2020 Board of County Comma workshop from Palm Beach Coundemic on victims of intimate partnedemic, our community continues Major economic devastation from the sand support systems, uncertaing previously exist in families. Often and violence have been a probata from our community partners are he COVID-19 pandemic on intimated, Victim Services has remained avastervices. Countywide (SF)	er violence and child abuse. With to see consequences from this m job loss, disconnection from the and panic can often stimulate times situations worsen in homes alem. Palm Beach County Victimed local law enforcement agencies a partner violence and child abuse.
the 15th Judicial Circ community partners. secondary victims of through crisis respon	olicy Issues: Victim Services is indicuit Office of the State Attorney, Law For over 40 years, Victim Service sexual violence, domestic violence, advocacy, therapy, and communications throughout Palm Beach Coun	v Enforcement Agencies, and other es has been assisting primary and homicide and other violent crimes unity awareness. Our services are
Attachments: 1) Presentati	on	
	=======================================	=======================================
Recommended By:	Demoha	101/26
	Department Director	Date

**Deputy County Administrator** 

Approved By:

#### II. FISCAL IMPACT ANALYSIS

Fiscal Years	2021	2022	2023	2024	<u>2025</u>
Personal Services Operating Costs					
Capital Expenditures External Revenues					
In-Kind Match (County)	· · · · · · · · · · · · · · · · · · ·				
Net Fiscal Impact	0				
# ADDITIONAL FTE POSITIONS (Cumulative)	0	0	0	0	0
Is Item Included In Curro Does this item include t Budget Account Exp No Rev No	he use of feder	ral funds? ` ept. <u>xxx</u> Unit	∕es : <u>xxxx</u> Obj. <u>x</u>		
B. Recommended Sources There is no fiscal impa		•	•		
C. Departmental Fiscal Rev	/iew:				
	III. <u>REVIE</u>	W COMMEN	<u>rs</u>		•
A. OFMB Fiscal and/or Con	tract Dev. and	Control Com	ments:		
OFMB	7/240	<u></u> (	Contract Dev	And Contro	10/0/JU/X
B. Legal Sufficiency:					
Sean-Adel W Assistant County	<u>lliams</u> Attorney				
C. Other Department Review	v:				
Department Dire	ctor				

This summary is not to be used as a basis for payment.

#### Intimate Partner Violence and Child Abuse Considerations/Trends During the COVID-19 Pandemic in Palm Beach County

NICOLE BISHOP, MSW

DIRECTOR VICTIM SERVICES AND JUSTICE SERVICES

STEPHANIE SEJNOHA

PUBLIC SAFETY DIRECTOR



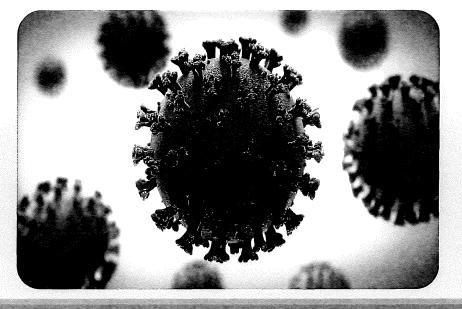
#### Workshop Background


- At the July PBC BCC meeting, Commissioner McKinlay requested a workshop from Palm Beach County Victim Services on the impact of COVID-19 on victims of intimate partner violence and child abuse.
  - The topics in this workshop include:
    - Intimate Partner Violence Trends
    - Child Abuse and Neglect Trends
    - Results of Data /Community Survey Trends
    - Outreach Activities
    - Existing Needs

#### COVID-19

Major economic devastation from job loss, disconnection from community resources and support systems, uncertainty and panic can often stimulate violence that did not previously exist in families. Often time's situations worsen in homes where mistreatment and violence have

been a problem.





Affects 1 in 4 women and 1 in 10 men (CDC)

16% (1 in 6) of homicide victims are killed by an intimate partner (US Crime reports)

Associated with many negative mental health outcomes and high risk behaviors

### Intimate Partner Violence Trends

Victims confined with their abusers

dramatically
due to COVID19- however,
less reports

Number of victims will rise

 Inability to flee or seek help due to quarantine and social distancing

# 1 in 7 children have experienced child

abuse an/or neglect in the past year (CDC)

Rates of child abuse are five times higher for children in families with low socio-economic status

Exposure to violence in childhood increases the risk of injury, future violence victimization and perpetration, substance abuse, sexually transmitted infections, delayed brain development, lower educational attainment and limited employment opportunities

## Child Abuse and Neglect Trends




Increase in vulnerable children

Children's lack of visibility in the community

systems

Increased stress levels of parents

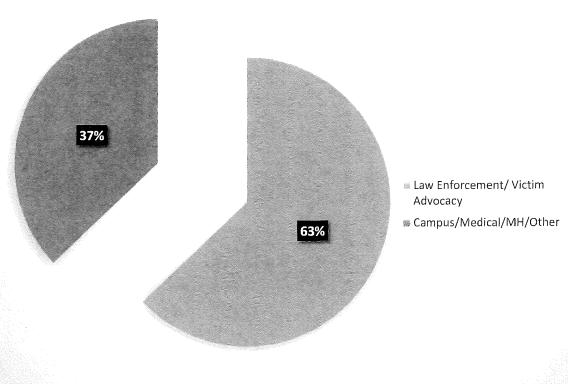


- Victim Services Data
- Law Enforcement Data
- Community Partner Data
- Community Survey





#### Professionals from SART/DV Council







#### Of the professionals who responded:

- 89% reported the occurrence of DV/IPV, SA, and child abuse as steady or increased
- 48% described the severity of these crimes as increased during the COVID-19 pandemic
- 72% say the presence of COVID-19 has made it more difficult for victims to seek help/services
- 89% saw common effects of COVID-19 as components/causes of crime (ex. financial hardship, social isolation, etc.)

# **Community Data Trends**

#### Victim Services

- Increase in referrals to DV First time Offenders Program (FTOP)
- Increase in VS new therapy clients

#### Law Enforcement

- Increase in calls for service *initially* (add information from data sheet)
- Increase in severity of abuse
- Increase in child molestation reports

#### Rape Crisis Center

- Increase in severity of sexual assaults (strangulation, stranger rape)
- Increase in response to Butterfly House

#### Community Data Trends



Law Enforcement/ Courts

- Decrease in Law Enforcement Reports
- Decrease in Restraining Orders filed

Intimate Partner Violence

- Decrease in 24 Hour Helpline Calls/Calls to shelters
- Decrease in Sexual Assault Services/Exams
- Decrease in Clients in DV Shelter
- Decrease in Victim Service New Intakes

Child Abuse and Neglect


- Decrease in children removed from their homes
- Decrease in child abuse reports by school personnel

#### Increased Outreach Activities



Partnered with PBC Library and Youth Services food distribution sites to assemble and distribute 400 hygiene kits to adults and children in need.





#### Expanded social media presence

- Hosted 4 Facebook Live Community Outreach events reaching 1,756 views (as of 9/14/20)
- Created and posted a resource guide for victims of crime during COVID
- Posted a reminder that we are available 24/7
   for sexual assault cases
  - The post was shared 32 times by agencies such as West Palm Beach PD, Boynton Beach PD, Compass, and others



# Palm Beach County Child Protective Investigation Trends March-July 2020

Palm Beach County Commission Workshop October 2020

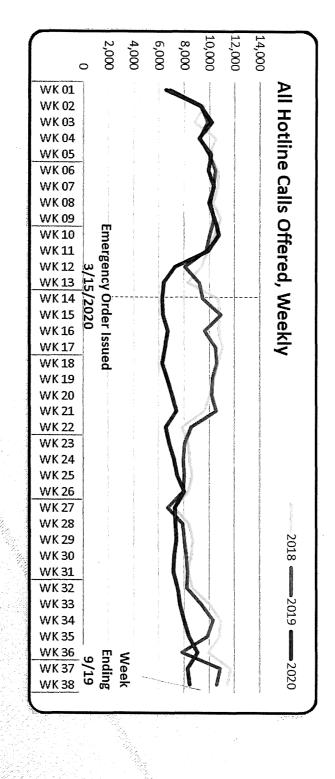
#### Child Protective Investigations Uninterrupted

Palm Beach County DCF has been closely monitoring Child Welfare trends during these unprecedented COVID-19 times to help ensure the well-being of the children and families in our community.

- 24-hour operations, 7 days-a-week
- Immediate response timeframe maintained
- Face-to-face, in-person child protective investigations
- PPE proactively worn by Child Protective Investigators, Family Support Workers and Case Managers
- Court hearings held remotely (virtual platforms)



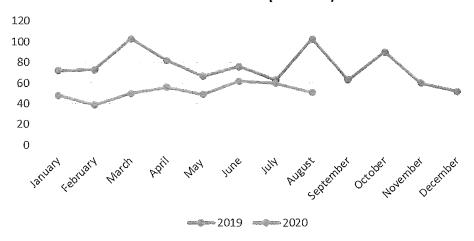
# Reports to Florida Abuse Hotline 2018-2020





#### Palm Beach County Children in Out-of-Home Care

# of Children who entered Out-of-Home Care 2019 vs. 2020 (to date)



- Pre-COVID Prevention Focus: There has been a decrease in the number of Palm Beach County children who entered out-of-home care since November 2019.
- Decrease in Investigations and Removals (March-July 2020): There was a 29% decrease in the number of Palm Beach County children who entered out-of-home care from March 2020 through July 2020, compared to March 2019 through July 2019. That is a decrease of 114 children. During the same time period, there were fewer investigations received, as well.

# Palm Beach County Child Protective Investigations (March-July 2020)

Ch	Child Intakes/Investigations Received in Palm Beach				
	2019	2020	Change vs. 2019		
March	882	739	16.21% ▼		
April	1003	554	44.77% ▼		
May	884	605	31.56% ▼		
June	638	582	8.77% ▼		
July	654	625	4.43% ▼		
Total	4,061	3,105	23.54% ▼		

- A total of 4,061 child abuse investigations were received in Palm Beach County between March 2019 – July 2019
- Comparatively, there were 3,105 total child abuse investigations received between March 2020 – July 2020.



## Primary Child Maltreatments in March-July 2020 Investigations

PB Child Investigation Maltreatments	% of Investigations Received from March 2019-July 2019	% of Investigations Received from March 2020-July 2020	Change vs. 2019
Inadequate Supervision	18.51%	18.81%	.3% 🛦
Household Violence	24.43%	28.15%	3,72% ▲
Physical Injury	15.06%	11.99%	3,07% ▼
Substance Misuse	17.89%	20.03%	2.14% 📥

#### **Child Safety and Prevention Resources**

https://www.myflfamilies.com/service-programs/child-welfare/child-safety-prevention-resources.shtml

#### **Positive Parenting Guide**

https://www.myflfamilies.com/service-programs/child-welfare/caregivers/



#### **Positive Parenting Guide**

Concrete Supports in Times of Need
Family Resources
<a href="https://www.myflfamilies.com/service-programs/child-welfare/caregivers/family-resources.shtml">https://www.myflfamilies.com/service-programs/child-welfare/caregivers/family-resources.shtml</a>

To report abuse:

1-800-962-2873

Florida Relay 711 or TTY: 1-800-955-8771

Report Online <a href="https://reportabuse.dcf.state.fl.us/">https://reportabuse.dcf.state.fl.us/</a>



How can you help?

